## ROCKCURE EPOXY RESIN **REGULAR PLANT** PART A

### **HOW TO USE :**

- Make sure the surface is dust and moisture free.
- Mix 2 parts of resin and 1 part hardener as per stiochiometric ratio i.e.100 Kg : 50 Kg.
- Mix well before pouring onto slabs.
- Leave it for two hours in heat.


### **SAFETY INSTRUCTIONS:**

- 1. Keep it away from eyes & skin.
- 2. Keep it protected from moisture.
- Store in cool place. 3.
- Wear gloves and glasses while applying. 4.

### HAZARD STATEMENT(S)

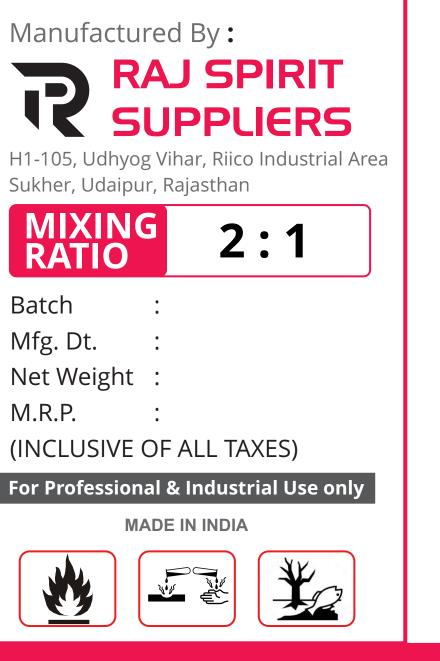
### H314-H411 **PRECAUTIONARY STATEMENT(S)**

P280-P273-P264-P304+P340+P310-P301+P310+P330+P331-P305+ P351+P338+P310-P405-P501









# ROCKCURE **MANNUAL 1011** PART A

### **HOW TO USE :**

- Make sure the surface is dust and moisture free.
- Mix 2 parts of resin and 1 part hardener as per stiochiometric ratio i.e.100 Kg : 50 Kg.
- Mix well before pouring onto slabs.
- Leave it for two hours in heat.

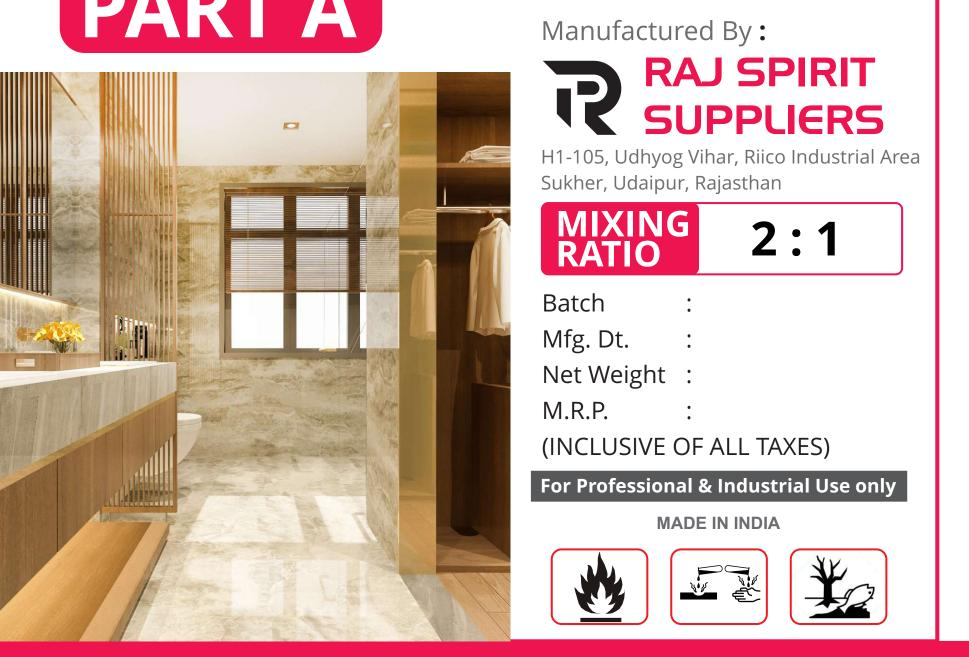
### **SAFETY INSTRUCTIONS:**

- 1. Keep it away from eyes & skin.
- 2. Keep it protected from moisture.
- Store in cool place. 3.
- Wear gloves and glasses while applying. 4.

### HAZARD STATEMENT(S)

### H314-H411 **PRECAUTIONARY STATEMENT(S)**

P280-P273-P264-P304+P340+P310-P301+P310+P330+P331-P305+ P351+P338+P310-P405-P501







# ROCKCURE EPOXY RESIN UV PART A

### **HOW TO USE :**

- Make sure the surface is dust and moisture free.
- Mix 2 parts of resin and 1 part hardener as per stiochiometric ratio i.e.100 Kg : 50 Kg.
- Mix well before pouring onto slabs.
- Leave it for two hours in heat.

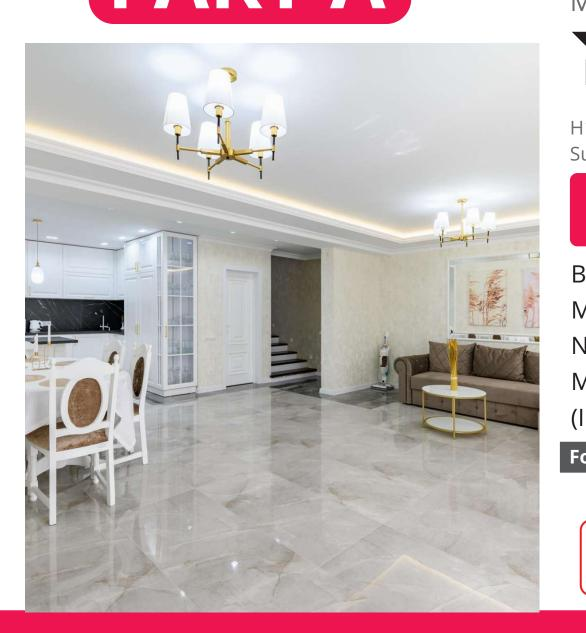
### **SAFETY INSTRUCTIONS:**

- 1. Keep it away from eyes & skin.
- 2. Keep it protected from moisture.
- Store in cool place. 3.
- Wear gloves and glasses while applying. 4.

### HAZARD STATEMENT(S)

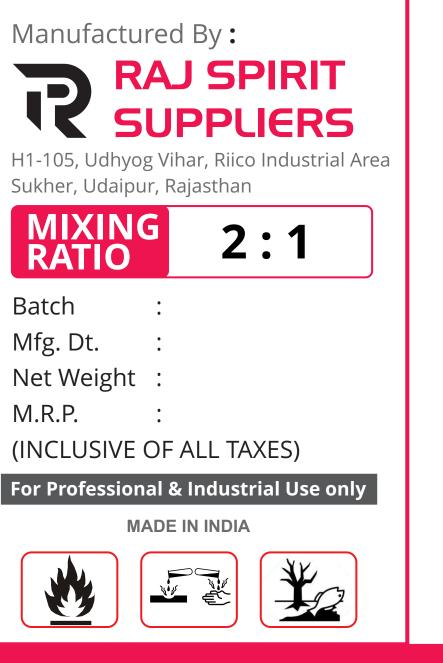
### H314-H411 **PRECAUTIONARY STATEMENT(S)**

P280-P273-P264-P304+P340+P310-P301+P310+P330+P331-P305+ P351+P338+P310-P405-P501









# ROCKCURE **REGULAR PLANT PART B - 50%**

### **HOW TO USE :**

- Make sure the surface is dust and moisture free.
- Mix 2 parts of resin and 1 part hardener as per stiochiometric ratio i.e.100 Kg : 50 Kg.
- Mix well before pouring onto slabs.
- Leave it for two hours in heat.

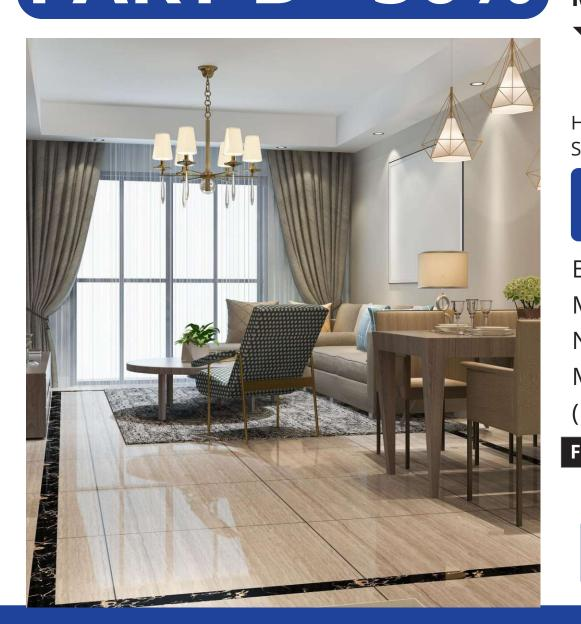
### **SAFETY INSTRUCTIONS:**

- 1. Keep it away from eyes & skin.
- 2. Keep it protected from moisture.
- Store in cool place. 3.
- Wear gloves and glasses while applying. 4.

### HAZARD STATEMENT(S)

### H314-H411 **PRECAUTIONARY STATEMENT(S)**

P280-P273-P264-P304+P340+P310-P301+P310+P330+P331-P305+ P351+P338+P310-P405-P501







### Manufactured By : **RAJ SPIRIT SUPPLIERS** H1-105, Udhyog Vihar, Riico Industrial Area

2:1

Sukher, Udaipur, Rajasthan



Batch

Mfg. Dt.

Net Weight :

M.R.P.

(INCLUSIVE OF ALL TAXES)

For Professional & Industrial Use only



# ROCKCURE MANNUAL 1011 **PART B - 50%**

### **HOW TO USE :**

- Make sure the surface is dust and moisture free.
- Mix 2 parts of resin and 1 part hardener as per stiochiometric ratio i.e.100 Kg : 50 Kg.
- Mix well before pouring onto slabs.
- · Leave it for two hours in heat.

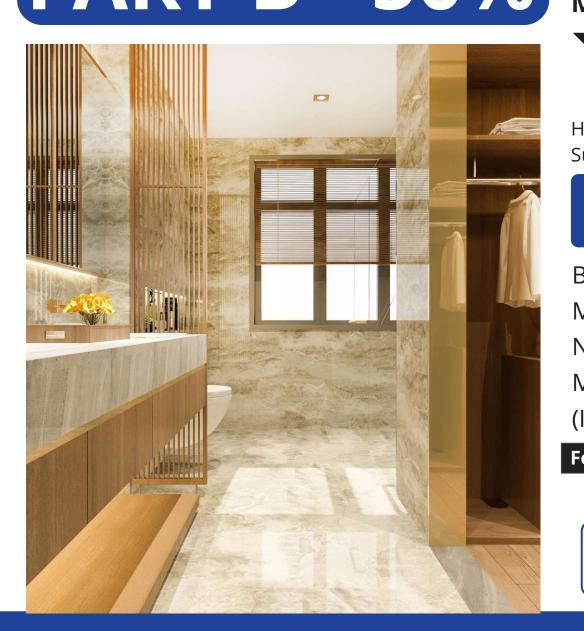
### **SAFETY INSTRUCTIONS:**

- 1. Keep it away from eyes & skin.
- Keep it protected from moisture. 2.
- Store in cool place. 3.
- Wear gloves and glasses while applying. 4.

### HAZARD STATEMENT(S)

### H314-H411 **PRECAUTIONARY STATEMENT(S)**

P280-P273-P264-P304+P340+P310-P301+P310+P330+P331-P305+ P351+P338+P310-P405-P501







### Manufactured By : **RAJ SPIRIT SUPPLIERS** H1-105, Udhyog Vihar, Riico Industrial Area

2:1

Sukher, Udaipur, Rajasthan



Batch

Mfg. Dt.

Net Weight :

M.R.P.

(INCLUSIVE OF ALL TAXES)

For Professional & Industrial Use only



# ROCKCURE FARDENER UV PART B - 50%

### **HOW TO USE :**

- Make sure the surface is dust and moisture free.
- Mix 2 parts of resin and 1 part hardener as per stiochiometric ratio i.e.100 Kg : 50 Kg.
- Mix well before pouring onto slabs.
- Leave it for two hours in heat.


### **SAFETY INSTRUCTIONS:**

- 1. Keep it away from eyes & skin.
- 2. Keep it protected from moisture.
- Store in cool place. 3.
- Wear gloves and glasses while applying. 4.

### HAZARD STATEMENT(S)

### H314-H411 **PRECAUTIONARY STATEMENT(S)**

P280-P273-P264-P304+P340+P310-P301+P310+P330+P331-P305+ P351+P338+P310-P405-P501







### Manufactured By : **RAJ SPIRIT SUPPLIERS** H1-105, Udhyog Vihar, Riico Industrial Area

2:1

Sukher, Udaipur, Rajasthan



Batch

Mfg. Dt.

Net Weight :

M.R.P.

(INCLUSIVE OF ALL TAXES)

For Professional & Industrial Use only





# **Galaxy Black**



### **HOW TO USE :**

- Stone should Abrase with desired Abrasives.
- Apply the convertor on the desired stone in an longitudinal style.
- Leave it for next 2 hours.
- After the process apply ultra glow.

### **SAFETY INSTRUCTIONS:**

- 1. Keep it away from eyes & skin.
- 2. Keep it protected from moisture.
- 3. Store in cool place.
- 4. Wear gloves and glasses while applying.
- 5. Shake well before use.
- 6. Close Tightly.
- 7. Keep in Cool Dry Place.

HAZARD STATEMENT(S) H314-H411 PRECAUTIONARY STATEMENT(S) P 2 8 0 - P 2 7 3 - P 2 6 4 -P 3 0 4 + P 3 4 0 + P 3 1 0 -P301+P310+P330+P331-P305+ P351+P338+P310-P405-P501

### Manufactured By :



H1-105, Udhyog Vihar, Riico Industrial Area Sukher, Udaipur, Rajasthan





Date	
Mfg.	Γ

Ratch

Mfg. Dt.

Net Weight

M.R.P.

(INCLUSIVE OF ALL TAXES)

For Professional & Industrial Use only





# onverter M-Black



### **HOW TO USE :**

- Stone should Abrase with desired Abrasives.
- Apply the convertor on the desired stone in an longitudinal style.
- Leave it for next 2 hours.
- After the process apply ultra glow.

### **SAFETY INSTRUCTIONS:**

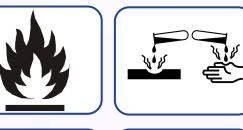
- 1. Keep it away from eyes & skin.
- 2. Keep it protected from moisture.
- 3. Store in cool place.
- 4. Wear gloves and glasses while applying.
- 5. Shake well before use.
- 6. Close Tightly.
- 7. Keep in Cool Dry Place.

HAZARD STATEMENT(S) H314-H411 PRECAUTIONARY STATEMENT(S) P 2 8 0 - P 2 7 3 - P 2 6 4 P 3 0 4 + P 3 4 0 + P 3 1 0 -P301+P310+P330+P331-P305+ P351+P338+P310-P405-P501

### **Manufactured By :**



H1-105, Udhyog Vihar, Riico Industrial Area Sukher, Udaipur, Rajasthan





Batch	J
Mfg.	Ľ

Mfg. Dt.

Net Weight


M.R.P.

(INCLUSIVE OF ALL TAXES)

For Professional & Industrial Use only



# Omverter 339 ST



### **HOW TO USE :**

- Stone should Abrase with desired Abrasives.
- Apply the convertor on the desired stone in an longitudinal style.
- Leave it for next 2 hours.
- After the process apply ultra glow.

### **SAFETY INSTRUCTIONS:**

- 1. Keep it away from eyes & skin.
- 2. Keep it protected from moisture.
- 3. Store in cool place.
- 4. Wear gloves and glasses while applying.
- 5. Shake well before use.
- 6. Close Tightly.
- 7. Keep in Cool Dry Place.

**HAZARD STATEMENT(S)** H314-H411 PRECAUTIONARY STATEMENT(S) P 2 8 0 - P 2 7 3 - P 2 6 4 P 3 0 4 + P 3 4 0 + P 3 1 0 -P301+P310+P330+P331-P305+ P351+P338+P310-P405-P501

### **Manufactured By :**



H1-105, Udhyog Vihar, Riico Industrial Area Sukher, Udaipur, Rajasthan





Batch	ן
Mfg.	

fg. Dt.

- Net Weight
- M.R.P.

(INCLUSIVE OF ALL TAXES)

For Professional & Industrial Use only





# omverter Dark Brown



### **HOW TO USE :**

- Stone should Abrase with desired Abrasives.
- Apply the convertor on the desired stone in an longitudinal style.
- Leave it for next 2 hours.
- After the process apply ultra glow.

### **SAFETY INSTRUCTIONS:**

- 1. Keep it away from eyes & skin.
- 2. Keep it protected from moisture.
- 3. Store in cool place.
- 4. Wear gloves and glasses while applying.
- 5. Shake well before use.
- 6. Close Tightly.
- 7. Keep in Cool Dry Place.

**HAZARD STATEMENT(S)** H314-H411 PRECAUTIONARY STATEMENT(S) P 2 8 0 - P 2 7 3 - P 2 6 4 P 3 0 4 + P 3 4 0 + P 3 1 0 -P301+P310+P330+P331-P305+ P351+P338+P310-P405-P501

### **Manufactured By :**



H1-105, Udhyog Vihar, Riico Industrial Area Sukher, Udaipur, Rajasthan





Ba	tcł	٦
Mf	g.	С

### fg. Dt.

Net Weight


### M.R.P.

- (INCLUSIVE OF ALL TAXES)
- For Professional & Industrial Use only





# Converter Classic Brown



### **HOW TO USE :**

- Stone should Abrase with desired Abrasives.
- Apply the convertor on the desired stone in an longitudinal style.
- Leave it for next 2 hours.
- After the process apply ultra glow.

### **SAFETY INSTRUCTIONS:**

- 1. Keep it away from eyes & skin.
- 2. Keep it protected from moisture.
- 3. Store in cool place.
- 4. Wear gloves and glasses while applying.
- 5. Shake well before use.
- 6. Close Tightly.
- 7. Keep in Cool Dry Place.

**HAZARD STATEMENT(S)** H314-H411 PRECAUTIONARY STATEMENT(S) P 2 8 0 - P 2 7 3 - P 2 6 4 P 3 0 4 + P 3 4 0 + P 3 1 0 -P301+P310+P330+P331-P305+ P351+P338+P310-P405-P501

### **Manufactured By :**



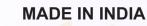
H1-105, Udhyog Vihar, Riico Industrial Area Sukher, Udaipur, Rajasthan





Batch	J
Mfg.	C

- fg. Dt.
- Net Weight
- M.R.P.
- (INCLUSIVE OF ALL TAXES)
- For Professional & Industrial Use only





# onverter Reddish Brown



### **HOW TO USE :**

- Stone should Abrase with desired Abrasives.
- Apply the convertor on the desired stone in an longitudinal style.
- Leave it for next 2 hours.
- After the process apply ultra glow.

### **SAFETY INSTRUCTIONS:**

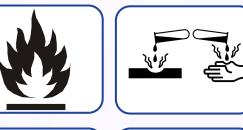
- 1. Keep it away from eyes & skin.
- 2. Keep it protected from moisture.
- 3. Store in cool place.
- 4. Wear gloves and glasses while applying.
- 5. Shake well before use.
- 6. Close Tightly.
- 7. Keep in Cool Dry Place.

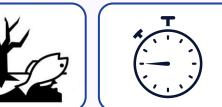
**HAZARD STATEMENT(S)** H314-H411 PRECAUTIONARY STATEMENT(S) P 2 8 0 - P 2 7 3 - P 2 6 4 P 3 0 4 + P 3 4 0 + P 3 1 0 -P301+P310+P330+P331-P305+ P351+P338+P310-P405-P501

### **Manufactured By :**



H1-105, Udhyog Vihar, Riico Industrial Area Sukher, Udaipur, Rajasthan





Batch	٦
Mfg.	C

fg. Dt.

Net Weight

M.R.P.

(INCLUSIVE OF ALL TAXES)

For Professional & Industrial Use only





# omverter O-Rec



### **HOW TO USE :**

- Stone should Abrase with desired Abrasives.
- Apply the convertor on the desired stone in an longitudinal style.
- Leave it for next 2 hours.
- After the process apply ultra glow.

### **SAFETY INSTRUCTIONS:**

- 1. Keep it away from eyes & skin.
- 2. Keep it protected from moisture.
- 3. Store in cool place.
- 4. Wear gloves and glasses while applying.
- 5. Shake well before use.
- 6. Close Tightly.
- 7. Keep in Cool Dry Place.

**HAZARD STATEMENT(S)** H314-H411 PRECAUTIONARY STATEMENT(S) P 2 8 0 - P 2 7 3 - P 2 6 4 P 3 0 4 + P 3 4 0 + P 3 1 0 -P301+P310+P330+P331-P305+ P351+P338+P310-P405-P501

### **Manufactured By :**



H1-105, Udhyog Vihar, Riico Industrial Area Sukher, Udaipur, Rajasthan





Ba	tcł	٦
Mf	g.	С

### fg. Dt.

Net Weight

M.R.P.

(INCLUSIVE OF ALL TAXES)

For Professional & Industrial Use only





### MORE GLOW RESIN PLAIN

### HOW TO USE :

- Stone should Abrase with desired Abrasives.
- Apply the convertor on the desired stone in an longitudinal style.
- Leave it for next 2 hours.
- After the process apply ultra glow.

### **SAFETY INSTRUCTIONS :**

- 1. Keep it away from eyes & skin.
- 2. Keep it protected from moisture.

- 3. Store in cool place.
- Wear gloves and glasses while applying.
- 5. Shake well before use.
- 6. Close Tightly.
- 7. Keep in Cool Dry Place.

### HAZARD STATEMENT(S) H314-H411 PRECAUTIONARY

**STATEMENT(S)** P280-P273-P264-P304+P340+P310-P301+P310+P330+P331-P305+ P351+P338+P310-P405-P501

### Manufactured By :



H1-105, Udhyog Vihar, Riico Industrial Area Sukher, Udaipur, Rajasthan 🔥 🖙 🗽 🔅



### SUPER GLOW RESIN PLAIN

#### HOW TO USE :

- Stone should Abrase with desired Abrasives.
- Apply the convertor on the desired stone in an longitudinal style.
- Leave it for next 2 hours.
- After the process apply ultra glow.

### **SAFETY INSTRUCTIONS :**

- 1. Keep it away from eyes & skin.
- 2. Keep it protected from moisture.

- 3. Store in cool place.
- Wear gloves and glasses while applying.
- 5. Shake well before use.
- 6. Close Tightly.
- 7. Keep in Cool Dry Place.

### HAZARD STATEMENT(S) H314-H411 PRECAUTIONARY

**STATEMENT(S)** P280-P273-P264-P304+P340+P310-P301+P310+P330+P331-P305+ P351+P338+P310-P405-P501

### Manufactured By :



H1-105, Udhyog Vihar, Riico Industrial Area Sukher, Udaipur, Rajasthan 🔥 🖾 🐑



### SUPER GLOW RESIN BLACK

#### HOW TO USE :

- Stone should Abrase with desired Abrasives.
- Apply the convertor on the desired stone in an longitudinal style.
- Leave it for next 2 hours.
- After the process apply ultra glow.

### **SAFETY INSTRUCTIONS :**

- 1. Keep it away from eyes & skin.
- 2. Keep it protected from moisture.

- 3. Store in cool place.
- Wear gloves and glasses while applying.
- 5. Shake well before use.
- 6. Close Tightly.
- 7. Keep in Cool Dry Place.

### HAZARD STATEMENT(S) H314-H411 PRECAUTIONARY

STATEMENT(S) P280-P273-P264-P304+P340+P310-P301+P310+P330+P331-P305+ P351+P338+P310-P405-P501

### Manufactured By :



H1-105, Udhyog Vihar, Riico Industrial Area Sukher, Udaipur, Rajasthan 🔥 🖙 🗽 🔅



### SUPER GLOW RESIN REDDISH BROWN

#### HOW TO USE :

- Stone should Abrase with desired Abrasives.
- Apply the convertor on the desired stone in an longitudinal style.
- Leave it for next 2 hours.
- After the process apply ultra glow.

### **SAFETY INSTRUCTIONS :**

- 1. Keep it away from eyes & skin.
- 2. Keep it protected from moisture.

- 3. Store in cool place.
- Wear gloves and glasses while applying.
- 5. Shake well before use.
- 6. Close Tightly.
- 7. Keep in Cool Dry Place.

### HAZARD STATEMENT(S) H314-H411 PRECAUTIONARY

**STATEMENT(S)** P280-P273-P264-P304+P340+P310-P301+P310+P330+P331-P305+ P351+P338+P310-P405-P501

### Manufactured By :



H1-105, Udhyog Vihar, Riico Industrial Area Sukher, Udaipur, Rajasthan 🔥 🖾 🐑



### MORE GLOW HARDENER PLAIN

#### HOW TO USE :

- Stone should Abrase with desired Abrasives.
- Apply the convertor on the desired stone in an longitudinal style.
- Leave it for next 2 hours.
- After the process apply ultra glow.

### **SAFETY INSTRUCTIONS :**

- 1. Keep it away from eyes & skin.
- 2. Keep it protected from moisture.

- 3. Store in cool place.
- Wear gloves and glasses while applying.
- 5. Shake well before use.
- 6. Close Tightly.
- 7. Keep in Cool Dry Place.

### HAZARD STATEMENT(S) H314-H411 PRECAUTIONARY

STATEMENT(S) P280-P273-P264-P304+P340+P310-P301+P310+P330+P331-P305+ P351+P338+P310-P405-P501

### Manufactured By :



H1-105, Udhyog Vihar, Riico Industrial Area Sukher, Udaipur, Rajasthan 🔥 🖾 🐑



### SUPER GLOW HARDENER PLAIN

#### HOW TO USE :

- Stone should Abrase with desired Abrasives.
- Apply the convertor on the desired stone in an longitudinal style.
- Leave it for next 2 hours.
- After the process apply ultra glow.

### **SAFETY INSTRUCTIONS :**

- 1. Keep it away from eyes & skin.
- 2. Keep it protected from moisture.

- 3. Store in cool place.
- Wear gloves and glasses while applying.
- 5. Shake well before use.
- 6. Close Tightly.
- 7. Keep in Cool Dry Place.

### HAZARD STATEMENT(S) H314-H411 PRECAUTIONARY STATEMENT(S)

P280-P273-P264-P304+P340+P310-P301+P310+P330+P331-P305+ P351+P338+P310-P405-P501

### Manufactured By :



H1-105, Udhyog Vihar, Riico Industrial Area Sukher, Udaipur, Rajasthan 🔥 🖙 🗽 🔅



### SUPER GLOW HARDENER REDDISH BROWN

### HOW TO USE :

- Stone should Abrase with desired Abrasives.
- Apply the convertor on the desired stone in an longitudinal style.
- Leave it for next 2 hours.
- After the process apply ultra glow.

### **SAFETY INSTRUCTIONS :**

- 1. Keep it away from eyes & skin.
- 2. Keep it protected from moisture.

- 3. Store in cool place.
- Wear gloves and glasses while applying.
- 5. Shake well before use.
- 6. Close Tightly.
- 7. Keep in Cool Dry Place.

### HAZARD STATEMENT(S) H314-H411 PRECAUTIONARY STATEMENT(S)

P280-P273-P264-P304+P340+P310-P301+P310+P330+P331-P305+ P351+P338+P310-P405-P501

### Manufactured By :



H1-105, Udhyog Vihar, Riico Industrial Area Sukher, Udaipur, Rajasthan 🔥 🖾 🐑



### **SUPER GLOW HARDENER BLACK**

#### HOW TO USE :

- Stone should Abrase with desired Abrasives.
- Apply the convertor on the desired stone in an longitudinal style.
- Leave it for next 2 hours.
- After the process apply ultra glow.

### **SAFETY INSTRUCTIONS :**

- 1. Keep it away from eyes & skin.
- 2. Keep it protected from moisture.

- 3. Store in cool place.
- Wear gloves and glasses while applying.
- 5. Shake well before use.
- 6. Close Tightly.
- 7. Keep in Cool Dry Place.

### HAZARD STATEMENT(S) H314-H411 PRECAUTIONARY STATEMENT(S)

P280-P273-P264-P304+P340+P310-P301+P310+P330+P331-P305+ P351+P338+P310-P405-P501

### Manufactured By :



H1-105, Udhyog Vihar, Riico Industrial Area Sukher, Udaipur, Rajasthan 🔥 🖙 🗽 🔅